

## Delivery Management System



### Problem





Turning shipping data into insights projection posses a challenge, identifying top-selling products each region to optimize goods distribution and production.



#### **Delivery Visibilities**

Management encounters difficulties in monitoring of ongoing shipments. It's not possible to track drivers' current deliveries in real-time without system.



#### **Performance Delivery**

Analyzing delivery performance of each driver and region has become a pain point for distribution companies, time consuming and requiring staff to evaluate.



#### Feature



#### **Delivery Management**

Manages delivery targets, mapping manifests with task forces, and handling pickup and return of goods.



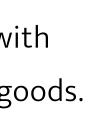
#### Warehouse Management

Mapping warehouses and areas, tracking inventory in and out, stock movement, and stock taking.



#### Log Tracking

Detailed records of delivery history, including photos, status updates, and coordinates each delivery point.





#### **Realtime Dashboard**

Informative dashboard for real-time monitoring of delivery progress and reviewing past delivery history.



#### **Driver Management**

Defining drivers and mapping task forces with their respective areas to establish data restrictions.



#### SalesForce System

SalesForce sell products to nearby stores on the spot, outside of their scheduled delivery routes.



#### Benefit



#### **Realtime Delivery Control**

Management can effortlessly and promptly monitor realtime delivery progress through the delivery dashboard.



#### Data Analysis

Obtaining delivery data for strategic decisions becomes effortless and accessible to chief level of the company.




#### Performance

Calculating and determining the delivery performance of taskforce and region becomes easier, faster, and practical.

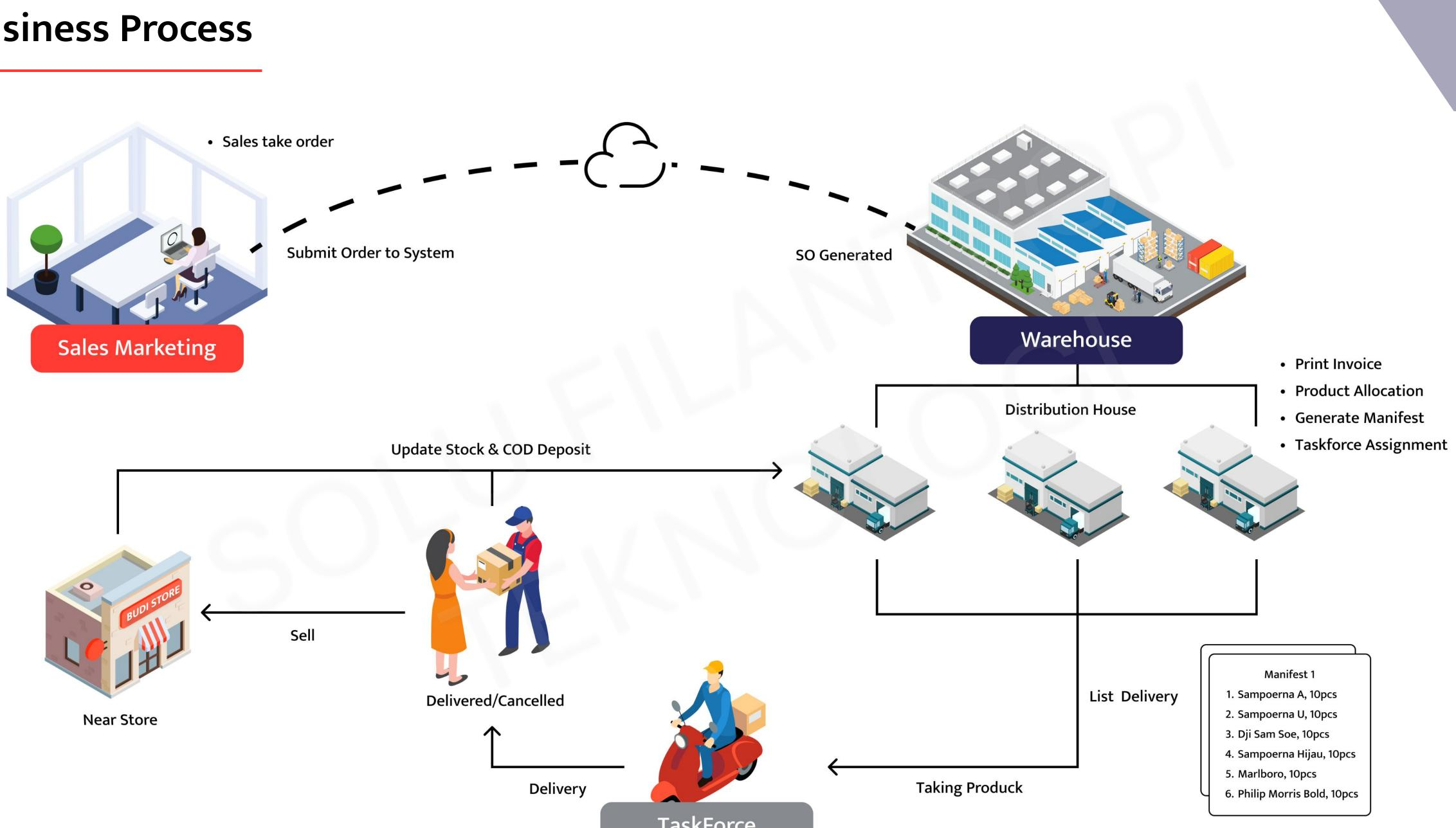


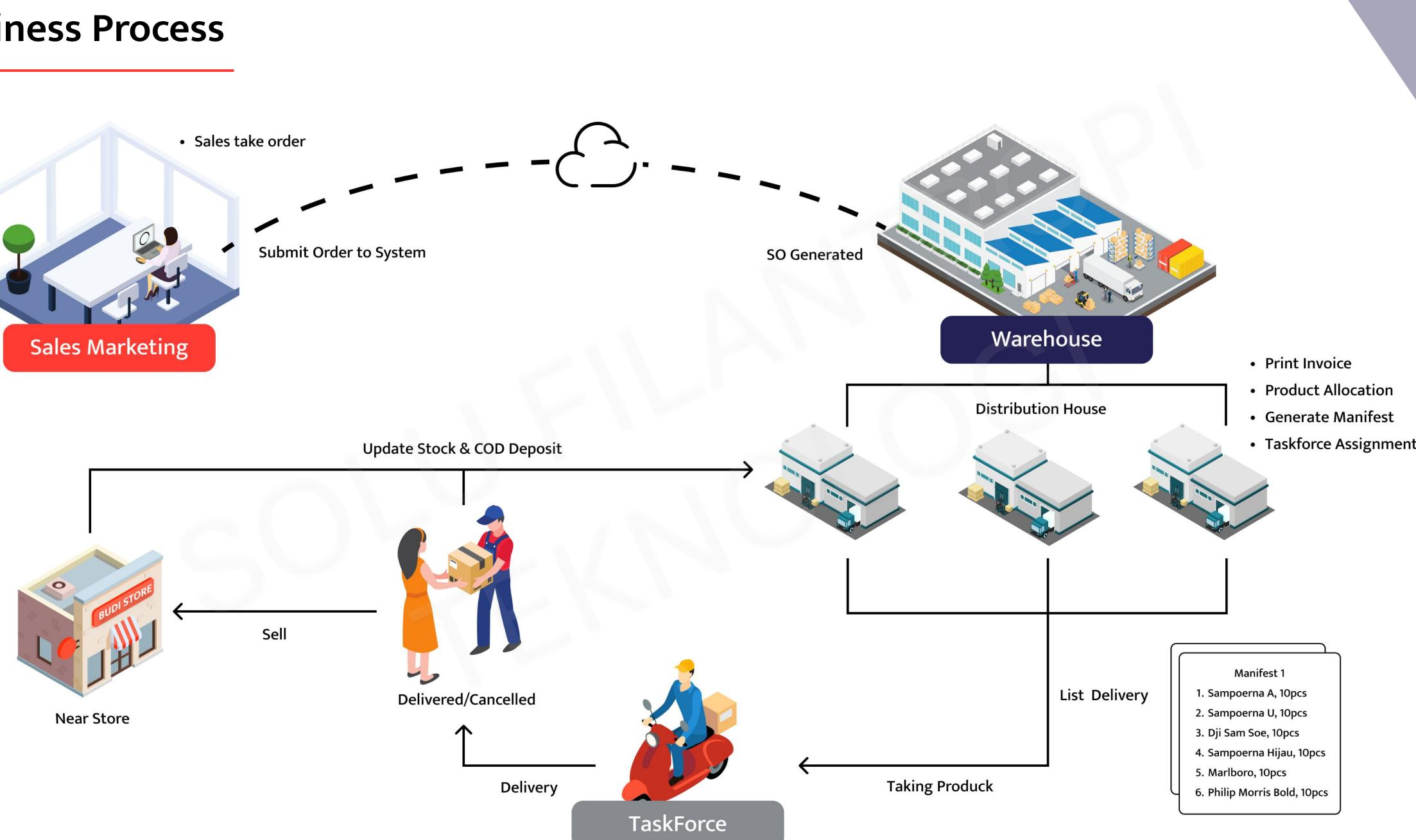
#### Customizable

Business processes are customizable to meet the specific requirements and can be integrated to existing system.



#### **Business Process**





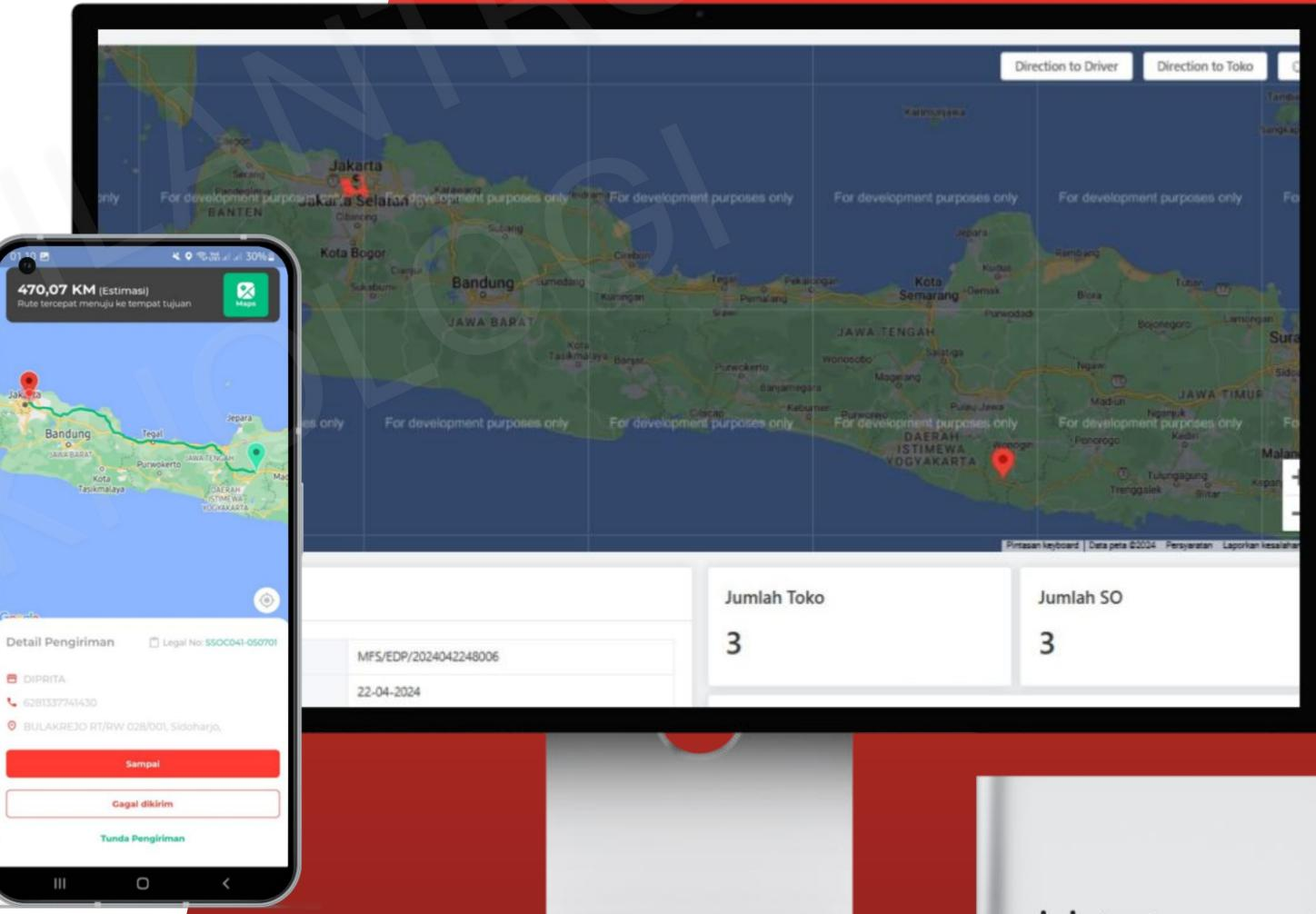


## **Real Time Tracking Driver**



Every courier movement can be tracked, and delivery logs are securely stored within the system.

8





#### SalesForce System



Leveraging the SalesForce feature, sales teams can broaden their market reach to outlets beyond existing customer. This expansion boosts the outlet database and drives increased revenue.



#### Data Analysis



Delivery data are displayed on the dashboard, providing valuable insights for strategic decision-making.

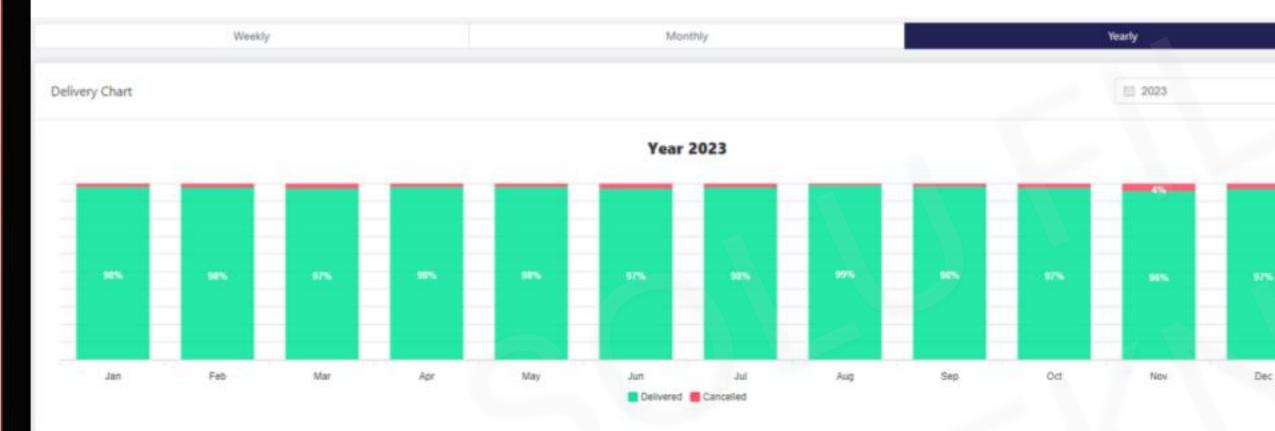
Week 12

· · · —

Top Ten Product

lop lentrees			Total		
	Product Code	Product Name	8561		
# Brand	AQUA000001	Aqua Tanggung 600ml	71.25		
1 AQUA	VIT00000001	Vit Tanggung 600ml	7125		
2 VIT		Tango Kaleng	5641		
3 TANGO	TANG987298	Nissin Waffer Kaleng	4839		
4 NISSIN	NISS8738454	Indomie Goreng Original	4656		
5 INDOMIE	IND00023453		3622 3385		
6 SEDAAP	SED98234234	Mie Sedaap Kari Ayam			
7 AQUA	AQUA000002	Aqua Besar 1,5 L			
AQUA	AQUA000003	Aqua Galon 19 L	3385		
INDOMILK	INDOMILK001	Indomilk Susu Putih	3347		





...

#### **Data Performance**



Viewing taskforce delivery performance is effortless and it's no longer a pain point.



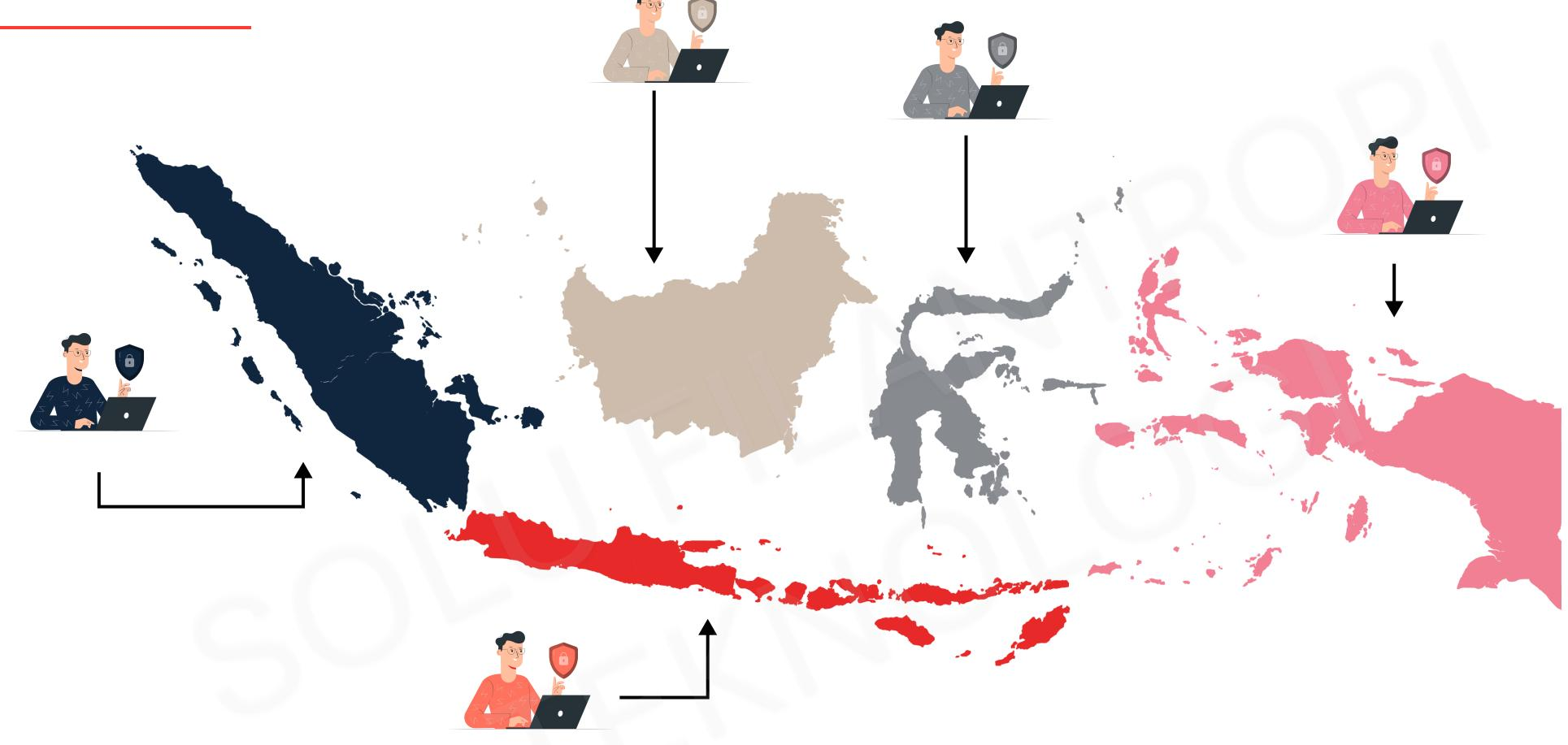
### Stock Management

STOCK							ılıj						2					
	man 🗸													0.00		a   o		
ZOME	al Java	v		AREA Surakarta	RIA Surakarta		SALES IN SSOC		DISTRUBUTION HOUSE V Distribution House Emilian									
	Produk.				On Ha	nd		Picke	4		Stok Delivered							
					galar 1	Reward 1	Regul		Reward C		rt Re	ward 1	Reputer 1		: Negal	Prolibile at 1 1		
	PRU1206700R4 DS51221625Q3				1554	0		0	0	1	0	0	199 75	0	1	355		
					1000	0		0		0	0	0		0		925		
		SLE1215000Q8			1010	0		0	0		0	0	116		0	194	0	
		MLD1632900Q3			689	0	2	0	0		0	0	121	5 0	0	568	0	
		AR812221	50Q3		303	0	0	0	0	1	0		0	24	0	279		0
		MBC1205	M8C1209900Q3		30	9	0	0		0	0		0	34	0	275	6	0
		DRE122	162503			27	0		0	0	0		0	79	0	2	8	
		GLY16	22100RA			194	0		0	0	0		0	4	0		001	
	SAH1215000Q3				194	0		0	0			0	15	0		179		



Warehouse staff and management can efficiently and accurately monitor stock availability at each warehouse.

#### **Data Restriction**



System displays filtered data that is following with hierarchical mapping, aligning to each level of authority and their specific areas.



# THANK YOU

E-mail ammar@solu.co.id



#### **Phone Number**

+62 857-1116-8916 (Ammar)



Website

solu.co.id

